
◆ MODEL 型 式

PCV-06T



PCV-06G



◆ SPECIFICATIONS 規 格

Model Number 型式號碼	Maximum Pressure 最大壓力 bar		cting PT 目管徑	Maximum Flow 最大流量 lpm	Weight 重量 Kg		
PCVI-03T		3/	8"	30 (7.93 gpm)	0.6 (1.3 lbs)		
PCVI-04T		1/2"		40 (10.56 gpm)	1.2 (2.6 lbs)		
PCV-03G		3/8"		60 (15.85 gpm)	4.5 (9.9 lbs)		
PCV-03T	250 (3625 psi)			60 (15.65 gpill)	4 (8.8 lbs)		
PCV-06G		3/4"		200 (52.84 gpm)	6.4 (1.41 lbs)		
PCV-06T		3/	4	200 (32.64 gpin)	6.4 (1.41 lbs)		
PCV-10G		4.4	1740	450 (118.88 gpm)	11 (24.3 lbs)		
PCV-10T		1-1	1/4"	430 (110.00 gpiii)	11.8 (26.0 lbs)		
Flui	d Type 流體型式		ISO VG 32 , 46 , 68				
Vise	cosity 黏性 cSt		10~400 (59~1854 SSU)				
Operating T	emperature 操作溫度 °C		-15~70 (-5~158°F)				
Contamir	nation Level 污染標準		ISO4406. 21/19/16 NAS1638,10				

All screws with metric measure, if require inch measure, please contact us.
 所附螺絲皆為公制標準規格品,若需英制螺絲請另外備註說明。

◆ HOW TO ORDER 編號說明

1	2	3	4	5
PCV	 06	G	 *	 30

1 VALVE SERIES 系列名稱

PCV= Pressure Control Valves
PCVI= Pressure Control Valves

2 SUBPLATE MOUNTING SIZE: 網呼口徑

03 = 3/8"(9mm) ISO CETOP5 DIN NG 10 NFPA D05 06= 3/4"(19mm) ISO CETOP8 DIN NG 25 NFPA D08

10 = 1 1/4"(31.8mm) ISO CETOP10 DIN NG 32 NFPA D10 3 CONNECTING TYPE 連接型式

T:TYPE:THREADING TYPE (螺紋連接)
G:TYPE:BASEPLATE MOUNTING TYPE (板式連接)

4 NONE: Inner Leakage 無記號: 内洩 E:Outer leakage E:外洩

※Not including PCVI ※ PCVI 無此項功能

5 DESIGN NO 設計編號

PILOT OPERATED CHECK VALVES

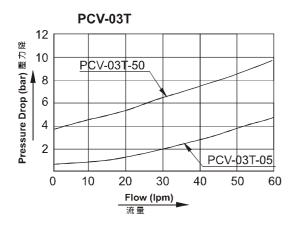
PCV SERIES 引導止逆閥

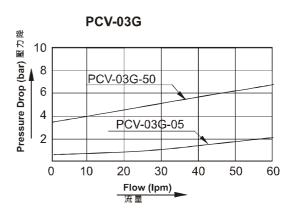
◆ PERFORMANCE性 能

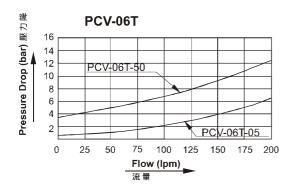
Test Conditions測試條件

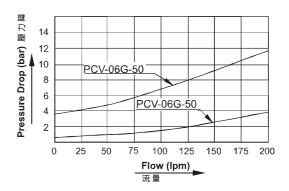
Oil Temperature 油溫度: 50°C(122°F) Viscosity黏度: 35 cSt (163 SSU)

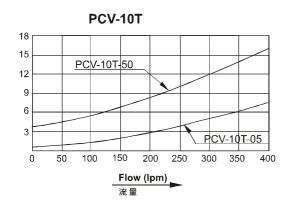
Puressure Drop Characteristic

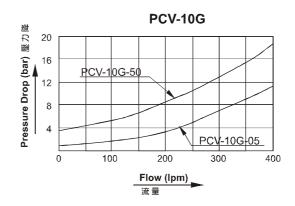










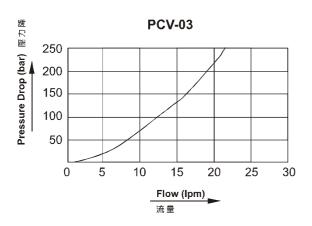


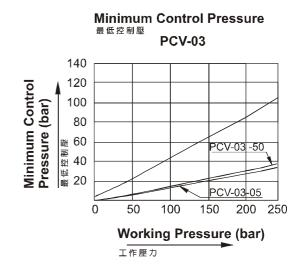
PILOT OPERATED CHECK VALVES

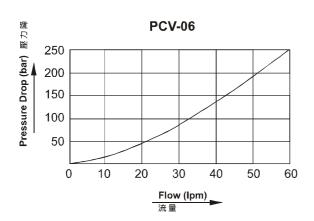
引 導 止 逆 閥 PCV SERIES

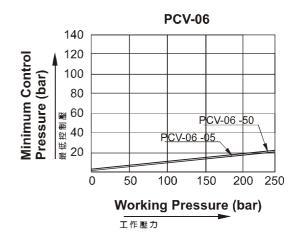


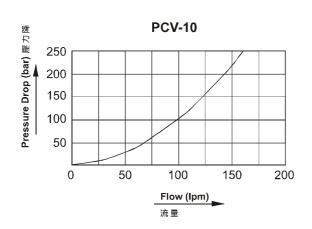
Test Conditions測試條件 Oil Temperature 油溫度: 50°C(122°F) Viscosity黏度: 35 cSt (163 SSU)

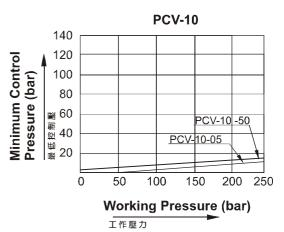










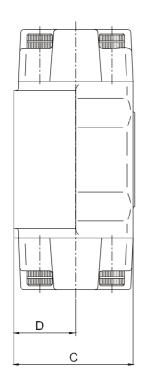


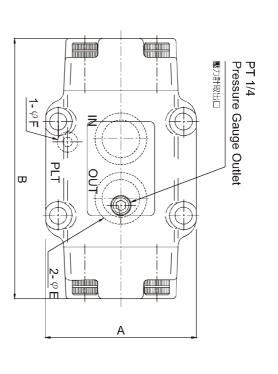
PILOT OPERATED CHECK VALVES

PCV SERIES 引導止逆限

◆ DIMENSIONS 外型尺寸圖 32(1.26") PCVI-03. 04T 29(1.14") (1/2)3/8PT IN 入口 (1/2)3/8PT OUT 出口 [41(1.61")] \$\phi 32(1.26")\$ Ø32(1.26") [401.57")] \$29(1.14") 41(1.61") [50(1.97")] 18(0.71") [22(0.87")] 69(2.72") [82(3.23")] 104(4.09") [120(4.72")] ●※ Remark.: [] Inner Size: 04T to ●※註: () 内尺寸為04T

PCV-03.06.10G





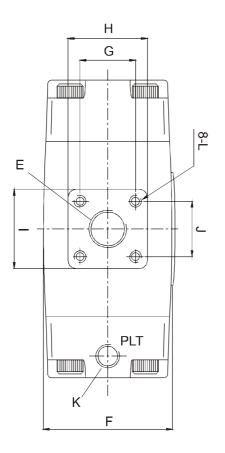
MODEL 型 式	А	В	С	D	E	F	
PCV-03G	91(3.58")	150(5.91")	67(2.64")	42(1.65")	P18	P10	
PCV-06	98(3.86")	166(6.54")	78(3.07")	40.5(1.59")	P28	P10	
PCV-10G	119(4.69")	210(8.27")	93(3.66")	49(1.93")	P40	P10	

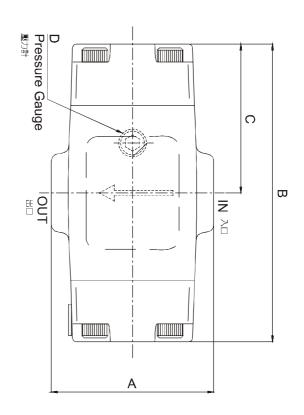
[●] The install size of valve please refer the base seat drawing of type SVM(see page *) (註) 閥安裝面尺寸參見SVM型底板尺寸圖

引導止逆閥 PCV SERIES

◆ DIMENSIONS 外型尺寸圖

PCV-03. 06. 10T





MODEL 型 式	А	В	С	D	E	F	G	Н	I	J	K	L
PCV-03T	78(3.07")	149(5.86")	74.5(2.93")	PT1/4	PT3/8	69(2.72")		37(1.46")	37(1.46")		PT1/4	
PCV-06T	97(3.82")	166(6.54")	88(3.46")	PT1/4	PT3/4	78(3.07")		62(2.44")	63(2.48")		PT1/4	
PCV-10T	140(5.51")	212(8.35")	106(4.17")	PT1/4	PT11/4	194(7.64")	56(2.20")	84(3.31")	82(3.23")	56(2.20")	PT1/4	M12

F PC\